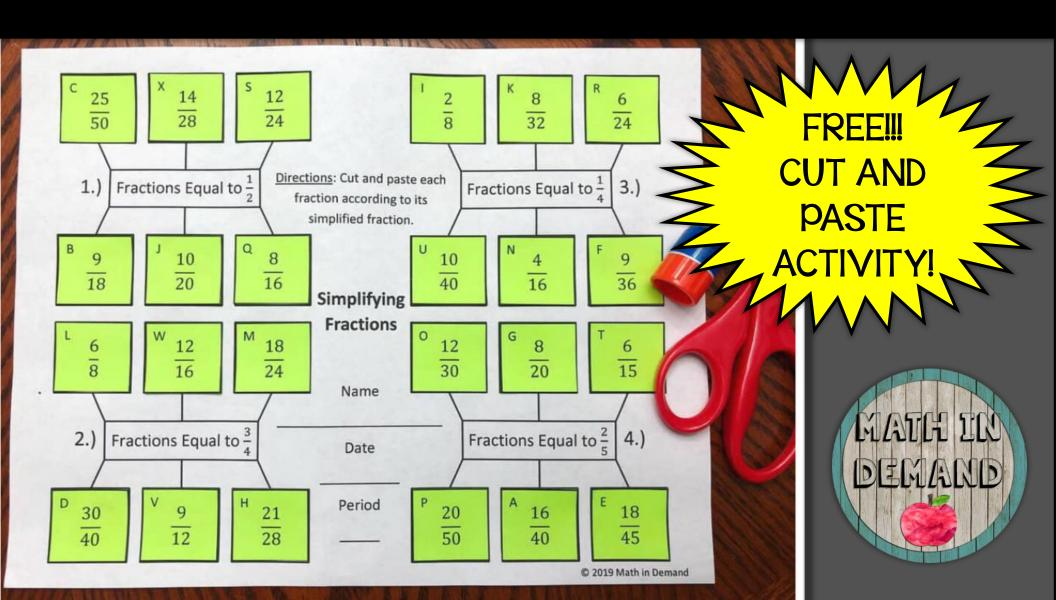
# simplifying Fractions

Cut ene Peste Astivity





with

### Math in Demand

Please check out my blog to download freebies, see pictures of my classroom, and learn new strategies that can be used in the classroom!





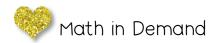






Click the buttons to see my Teachers
Pay Teachers store or check out my social media!

I sincerely hope that you love my activity. Please don't forget to rate me and look through my store for other amazing activities!

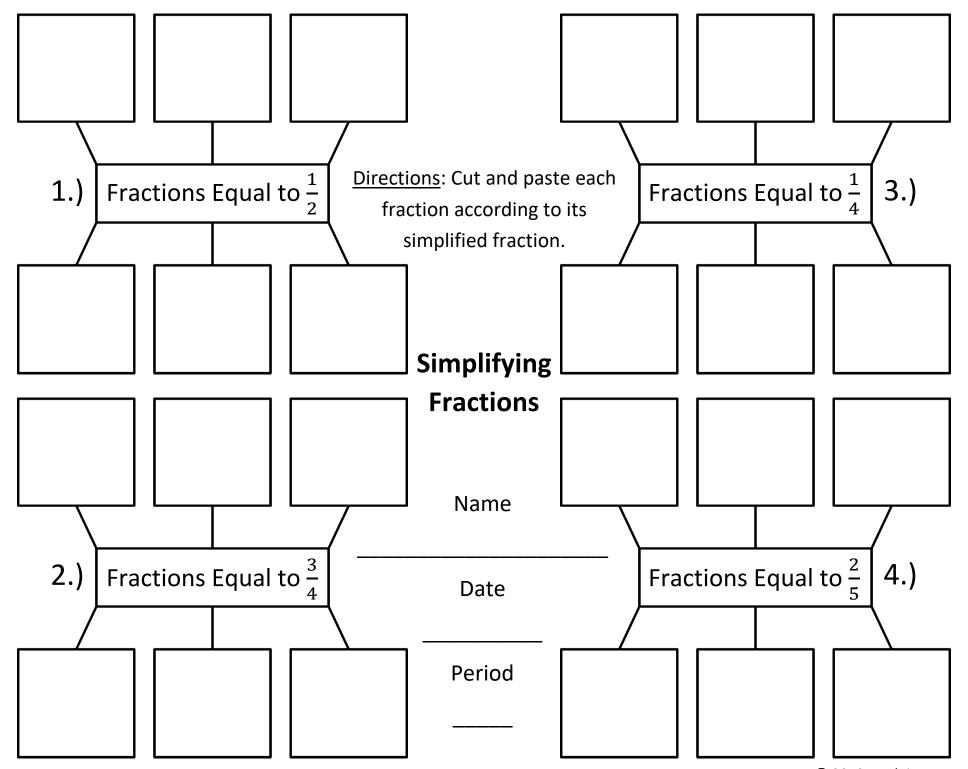


## Teacher Notes

- This activity works great individually or in pairs.
- I like to print page 5 on colored paper (not necessary but it looks great when finished and you can hang up on a bulletin board).
- The order of the boxes do not matter. Just make sure students have the correct boxes for each simplified fraction:

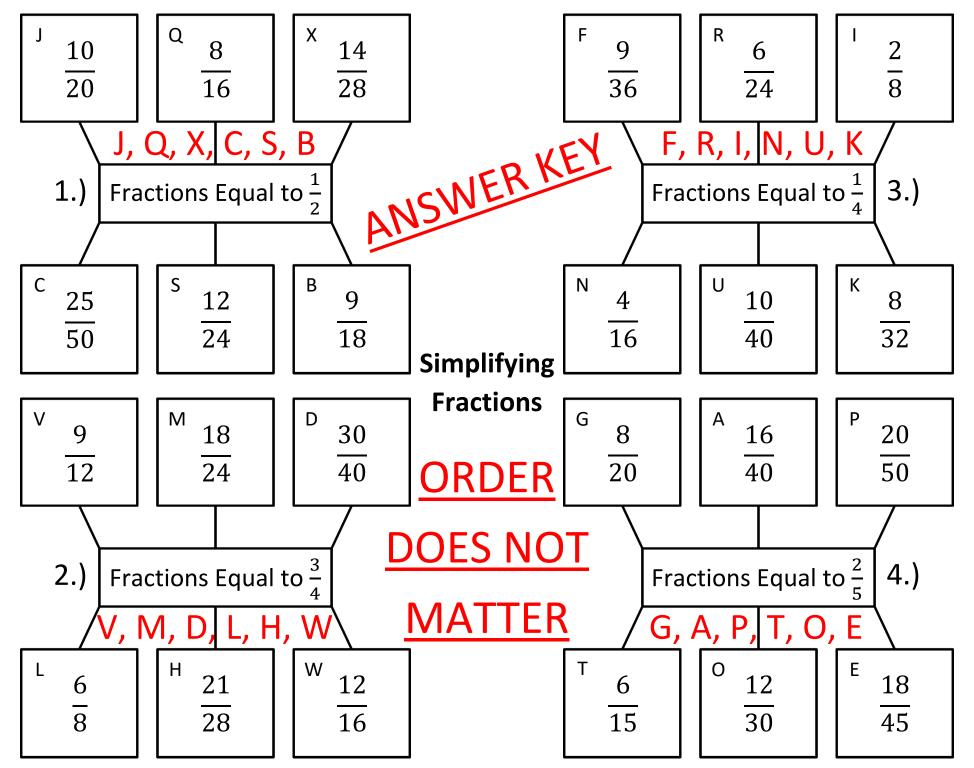
```
^{1}/_{2} - Boxes with the letters J, Q, X, C, S, B ^{3}/_{4} - Boxes with the letters V, M, D, L, H, W ^{1}/_{4} - Boxes with the letters F, R, I, N, U, K ^{2}/_{5} - Boxes with the letters G, A, P, T, O, E
```

• If you have any questions or concerns, please email me at <a href="mathindemand@hotmail.com">mathindemand@hotmail.com</a>.</a>



<u>Directions</u>: Cut and paste each fraction according to its simplified fraction.

$\begin{array}{ c c } A & \\ \hline 40 & \\ \end{array}$	B 9 18	C 25 50	D 30 40	E 18 45	F 9/36
$\frac{G}{20}$	H 21 28	$\frac{1}{8}$	$\frac{10}{20}$	K 8 32	L 6 8
$\frac{M}{24}$	$\frac{4}{16}$	$\begin{array}{c} 0 \\ \frac{12}{30} \end{array}$	P 20 50	Q 8 16	R 6 24
S 12 24	т 6 15	$\frac{10}{40}$	V 9 12	W 12 16	X 14 28



© 2019 Math in Demand

### Recommendations

Love my activity and want to check out other resources?







I offer lots of hands on activities! Don't forget that you can save money by buying bundles!

Click the pictures above to see more information!

### Terms of Use

© 2019 Math in Demand. The download of my activity includes a limited use license from Math in Demand. You may only use the resource for personal classroom use. Hence,

- 1.) This purchase does not allow you to transfer it to others such as another teacher, school, or district. You must purchase an additional license.
- 2.) You may not sell my activity.
- 3.) You may not place my activity on the internet.
- 4.) You may not use any part of my activity to sell or create your own.

  Violating these terms is against the Digital Millennium Copyright Act (DMCA).









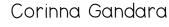




Media Icons by Grade ONEderful at: <a href="http://www.GradeONEderful.com">http://www.GradeONEderful.com</a>

Graphics by: <a href="https://www.teacherspayteachers.com/Store/Digitalartsizen:">www.jessicasawyerdesign.etsy.com</a>
<a href="https://www.teacherspayteachers.com/Store/Digitalartsizen:">https://www.teacherspayteachers.com/Store/Digitalartsizen:</a>





http://surfinthroughsecond.blogspot.com

Graphics From the Pond

http://frompond.blogspot.com

Graphics by The Hazel Owl @

http://www.teacherspayteachers.com/Store/The-Hazel-Owl





